"Welcoming Others & Hospitality" Craft Ideas on Matthew 10:40-42

The dictionary defines "welcome" in a few ways, mostly involving offering "friendly greeting" or "receiving gladly." In the Gospel verse focus, Jesus encourages us to welcome all people, assuring us that by doing so, we welcome Him and His father. We want to remember how important it is to gladly receive others in Christ's name. These crafts, whether decorative or giftworthy, are geared toward the concept of welcoming and loving others.

Bible Verses or Craft Captions to Consider...

"Whoever receives you receives me, and whoever receives me receives him who sent me." -Matthew 10:40

"And whoever gives one of these little ones even a cup of cold water because he is a disciple, truly, I say to you, he will by no means lose his reward." -Matthew 10:42

Welcome, one and all!

"Popping up" with the love of Jesus!

You are welcome!

You are a treasure in God's eyes...valued and gladly received!

We open our hands and hearts...welcome!



Craft one: "Pop-up Welcome Decoration"


You will need:


- Paper Plates
- Markers, stickers, or other decorating materials
- Scissors
- Glue
- String or pipe cleaners
- Popcorn and/or kernels (optional)



Procedure:

- 1. Decorate the paper plate with colors and stickers, if
- 2. Starting at the outside of the paper plate, cut a wide, working from the
- candy corn, and kernels to the plate, gluing them onto
 - the strip. You may also add glitter or other decorations.





4. Allow the popcorn (if glued) to dry completely. Attach a verse or caption and a pipe cleaner or string to hang your "welcoming pop-up decoration"!



Craft Two: "Red Carpet Reminder"

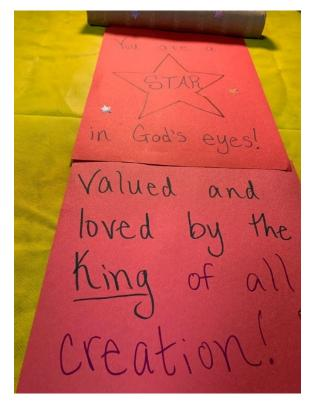
You will need:

- Paper towel tubes
- Construction paper or fabric (red, preferably)
- Glue or tape
- Scissors
- Extra decorations (stickers, etc.)
- Caption or verse
- Markers or crayons

Procedure:

- 1. Decorate the paper "red carpet". Consider making it a special card of encouragement to a friend, or an invitation welcoming them to church or a play-date.
- 2. If necessary, cut the paper and glue or tape into a long strip.
- 3. Add extra decorations as desired, such as stickers or glitter.
- 4. Glue or tape the paper onto the paper towel tube.
- 5. Add a Bible verse, and deliver to someone special!







Craft Three: "Helping Hands Banner"

You will need:

- Construction paper or fabric
- Scissors
- Glue, tape, or staples
- Markers, crayons, or colored pencils
- Extra decorations (stickers, glitter, etc.)
- String, pipe cleaner, or ribbon



Procedure:

- 1. Choose several pieces of construction paper or cardstock.
- 2. Trace hands onto the paper (stack several sheets for easier cutting).
- 3. Cut out hands, and attach together with tape, glue, or staples.
- 4. Decorate the hands with words, verses, stickers, and additional décor.
- 5. Attach ribbon or pipe cleaner if desired, for hanging display.







These craft ideas were prepared by <u>Kristin Schmidt</u>, who serves at the Epiphany Lutheran Church in Castle Rock, CO.

She has shared her teaching gifts through *Ministry-To-Children* since 2014 and now serves as our lead curriculum writer.

Kristin has a professional background in elementary and preschool education. A graduate of Biola University, she holds a Master of Education and will receive the Master of Theology degree from Concordia University, Irvine, California, in May

2020. Kristin grew up in southern California and lived the past 10 years in Georgia. She is a long-distance runner and voracious reader.

Our team is honored that you choose our material. Thank you for ... serving where God has placed you - telling children about Jesus — and allowing us to be a part of your mission. We depend on <u>reader donations</u> to keep the website growing! If this material was a blessing to you, please pray about become a supporter of our work.

Don't miss our most popular resources.

- Over 400 Printable Bible Coloring Pages
- Over 800 <u>Bible Lessons</u> and Complete <u>Sunday School Curriculum</u>
- New Children's Sermons Object Lessons every week
- Our sister website called <u>Sunday School Works!</u>

If your church buys curriculum, please visit our ministry supporter, the Sunday School Store. It's a new digital marketplace for ministry curriculum. When you purchase from them, we receive a donation to help expand our work.

Use coupon code at checkout

SAVE25

Or <u>click this link</u>, discount will apply at checkout



